


# ROTARY LASER MARKING WORKSTATION

The Rotary Workstation is a semi-automatic laser marking machine designed to combine the speed of dual position marking station with the flexibility offered by an operator. It is ideal for applying permanent traceability on parts when the available cycle time is limited.

This laser machine allows operators to load and unload fixtured parts while a similar one is marked at the same time inside its rugged and 100% laser safe enclosure. Once marking is completed and barcode quality control is achieved, the operator manually triggers a new cycle.



# **MAXIMIZE OPERATOR TROUGHPUT**

The Rotary Worksation offers the highest throughput of all manually loaded machines. It is the go-to laser machine when you are batch producing parts and need to allow your operator to multi-task within a short available cycletime.



#### **FAST & FLEXIBLE PART CHANGEOVER**

Switch from one production to another with an intuitive fixturing system combined to Laserax unique 3D autofocusing capabilities. With Laserax's automated part detection, no external input from your operator is required when going through a changeover.





## STANDALONE SERIALISATION

Apply dependable traceability to your product by avoiding human error. This laser machine has the capability to generate unique part identification without needing any external entities. It is easily interfaced to your PLCs, ERPs and SCADA systems.



#### **INDUSTRIAL GRADE**

With its solid steel frame and industrial grade components, the Rotary Workstations is built to offer you peace of mind for the next ten years. It is specifically designed to operate 24/7 in harsh hot and dusty environments.

#### **GENERAL SPECIFICATIONS**

	STANDARD ROTARY TABLE WORKSTATION
Laser Power	20W to 500W
Laser Type	Ytterbium-doped fi ber
Wavelength	1064 nm
Laser Source MTBF	100,000 hours
Marking Process	Etching, engraving, annealing
Typical Weight	875 kg
Cooling	Air cooling
Power Requirements	120V, 230V, 240V / 15-40 AMP
Power Consumption	1.5 kW to 5.8 Kw
Operating Temperature	10°C to 45°C
Communications	Ethernet/IP, PROFINET, Profibus
Multi-Parts Marking	Performed with fixturing
Turn Table Diameter (Larger Diameter Available)	800 mm
Revolving Duration	3 s
Part Size	Adaptable
Part Material	Aluminium, Zinc, Magnesium, Steel, Iron (All Metals)
Marking Surface Roughness (Positioning) Tolerance	Standard +/- 3 mm Engraving +/- 1.5 mm Up to +/- 70 mm with 3D Autofocus
General Dimensions (W x D x H)	1400 x 1200 x 2100 mm







# **COMPLETE SOLUTION**

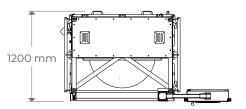
## **TYPICAL DIMENSIONS**

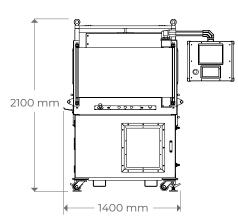
#### Laser

- · 20 to 500 W Laser power
- · 2D or 3D Laser for multiple part configurations

#### Station

- · Class 1 Laser safe station
- · Harsh environment rated
- · Rugged welded steel construction
- · Multiple part integrated jig racking available
- Integrated in IP66 control cabinet with cooling (IP54 AC or Vortex)
- · Minimal footprint with integrated electrical cabinet and filtration unit
- · PLC Controlled
- $\cdot \, \mathsf{HMI} \, \mathsf{control} \, \mathsf{on} \, \mathsf{swing} \, \mathsf{arm} \, \mathsf{available} \,$
- · Safety light curtains for safe manual loading-unloading operations
- · Air-knife unit for dust and contaminant protection (minimal lens maintenance)
- · Code reading camera with quality metrics available
- · Code reading interface screen available







Quebec, QC G1X 4S8

Canada

+1 418 780-7324

**LASERAX USA**